

TATAMI

Simple, organic beauty to complement any design Inspired by the woven floor mats traditionally found in Japanese homes, Tatami tiles are made of limestone by highly skilled craftsmen. The textured surface on each tile conjures a beguiling visual softness while maintaining the durability, and versatility of natural stone. Offered in a variety of simple sizes and colors, Tatami tiles are perfectly suited for any space that needs a touch of tranquility.

RECOMMENDED USAGE





Residential Interior Wall

Residential Interior Floor





Interior Floor


Commercial Exterior Floor

Residential

Exterior Wall

Fireplace Surround

6X24 FIELD TILE



SIZE	THICKNESS	SF/PIE	
6" × 24"	3/8"	1.00	



BONE 2TATBON624

For installation on shower floors on all products, please refer to TCNA guidelines and consult with your installer for proper waterproofing and sealing requirements. All Tatami products are made of natural stone product. We recommend sealing all natural stone products with a penetrating sealer and sealing all porous non-polished stone (limestone, tumbled marble, etc.) prior to grouting. This prevents grout from staining or affecting the color of the stone. Stone is a natural product, and care should be taken to protect it from harsh abrasive cleaners and abrasive cleaning tools. White thin-set or mortar is required for the following: light limestone, tumbled stones, "antiquated stones" and light-colored marbles. It is possible that dry seams, pits, fossils, and glass veins are often filled at the factory. The fill may perhaps leak through the voids. In this case, refilling the voids may be a necessary maintenance procedure. For further questions/information about additional usages, please consult with your installer.





Residential Exterior Floor



Shower Floor



Commercial Interior Wall







Commercia Exterior Wall



Steam Shower Floor





PEARL 2TATPEA624

RECOMMENDED USAGE



Residential

Interior Wall

1

Commercial

Interior Floor

Ľ,

Commercial

Exterior Floor





Residential Exterior Wall



Fireplace

Surround

Interior Floor



Residential Exterior Floor

Ŕ

Æ

Shower Floor

Commercial Interior Wall

Õ

ינה

Shower Wall



SLIGHT

V2 COLOR VARIATION

Commercial Exterior Wall



Steam Shower



Floor






3X12 FIELD TILE




SIZE	THICKNESS	SF/PIECE	MATERIAL	FINISH
3" × 12"	3/8"	0.25	Natural Stone	Textured

12X24 FIELD TILE



SIZE	THICKNESS	SF/PIECE	MATERIAL	FINISH
12" × 24"	3/8"	2.00	Natural Stone	Textured







PEARL 2TATPEA312

For installation on shower floors on all products, please refer to TCNA guidelines and consult with your installer for proper waterproofing and sealing requirements. All Tatami products are made of natural stone products with a penetrating sealer and sealing all porous non-polished stone (limestone, tumbled marble, etc.) prior to grouting. This prevents grout from staining or affecting the color of the stone. Stone is a natural product, and care should be taken to protect it from harsh abrasive cleaners and abrasive cleaning tools. White thin-set or mortar is required for the following: light limestone, tumbled stones, "antiquated stones" and light colored marbles. It is possible that dry seams, pits, fossils, and glass verins are often filled at the factory. The fill may perhaps leak through the voids. In this case, refilling the voids may be a necessary maintenance procedure. For further questions/information about additional usages, please consult with your installer.



BONE 2TATBON1224

PEARL 2TATPEA1224



WALKER ZANGER

CALIFORNIA | GEORGIA | NEVADA | NEW YORK | NORTH CAROLINA | TEXAS

WALKERZANGER.COM